

LP1025D SERIES

All the patents are held accountable counterfeiting.

Features





Green Power

- Standard/Din Rail Mounting Dual Purpose
- No-load Consumption is lower than 0.3W
- Comply with High Efficiency Power 80Plus Criterion
- Comply with 2010. Energy Conservation Power Erp Regulation
- Convection cooled high reliability
- 100% burn-in test
- 1 years warranty

90~264VAC

47~63Hz

127~380VDC

40A/110VAC 80A/220VAC

• Output modify range: 3V~200VDC

DIMENSIONS:102(H)*35(D)*45(W)mm WEIGHTS: 117g

General specifications

INPUT

Input range

Input frequency Inrush current (25°C)

No Frame Ground Design

OUTPUT

Hold-up time Short protection Over load protection 13ms Autorecovery Automatic power limited

Detail specifications

20~25 Watts

MODEL	O/P Volt Adj. ± %	Load(Current) ₁			Ripple	Line	Load	Efficiency	O.V.P
		Min.	Rated	Max.	α Noise ₄	REG.	REG.	5	U.V.P
LP1020D-05S	V : +5V ±10%	0A	4A	4A	80mV	±1%	±1%	82% Ref.	7.13 ~ 7.88V
LP1025D-12S	V:+12V±10%	0A	2.1A	2.1A	120mV	±1%	±1%	85% Ref.	17.1 ~ 18.9V
LP1025D-24S	V : +24V ±10%	0A	1A	1A	240mV	±1%	±1%	86% Ref.	31.4 ~ 34.7V
LP1025D-48S	V : +48V ±10%	0A	0.52A	0.52A	480mV	±1%	±1%	87% Ref.	64.6 ~ 71.4V

Please Choose Fit Function, And Fill In The Blank With Suitable Words.

Order Model:LP1025D-12S

CE Standards

EN 61000-3-2, EN 61000-3-3,

(EN 61000-4-2, EN 61000-4-3,

EN 61000-4-4, EN 61000-4-5, EN 61000-4-6, EN 61000-4-8,

Optional Function:

EN 55032, EN 55035,

EN 61000-4-11)

LVD: EN 62368-1

Terminal Block: " ": PCB Barrier Terminal Block

Safety Standards



UL 508 APPROVAL



CE Marking



Double Insulated

Environments

Operating Temperature
Operating Humidity
Storage Temperature
Vibration

Tel: 886-2-22997550

Fax: 886-2-22997596

e -15 ~ 50°C, Ambient 20 ~ 90% RH, No Condensing -20 ~ 85°C, Ambient 2G, 10~500Hz, 3 axes

WEB: http://www.switching-powers.com

E-mail: rp21003f@ms7.hinet.net





LP1025D SERIES

All the patents are held accountable counterfeiting.

NOTE

- 1. Each output can provide up to maximum load, but total load can not exceed rated output power.
- 2. Line regulation is measured from low line to high line at rated load.
- 3. Load regulation is measured from 20% to 100% of rated load at 220VAC input.

 4. Ripple & Noise are measured with 20MHz oscilloscope at 220VAC by using a 20cm long 12" twisted pair-wire with a 0.1uF/630V metal capacitor & a 47uF electrolytic capacitor parallel on the test point.
- 5. Efficiency is measured at rated load and 220VAC input.
- 6. Hold-up time is measured at rated load and 220VAC input.
- 7. With are no UL safety approval.
- 8. Output Voltage Adjustable is measured on 5% of rated load.
- 9. Reign Power reserve the right to change specifications at any time without notice.

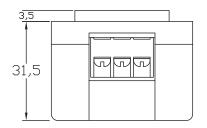
Tel: 886-2-22997550 WEB: http://www.switching-powers.com E-mail: rp21003f@ms7.hinet.net Fax: 886-2-22997596

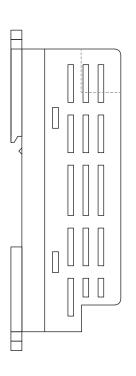


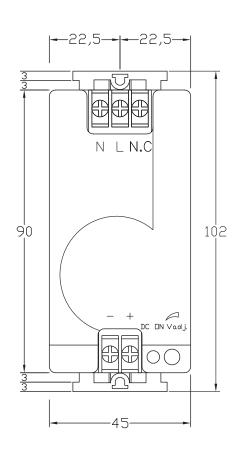
LP1025D SERIES

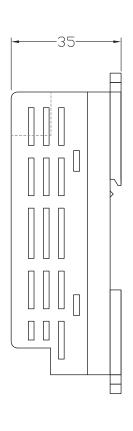
All the patents are held accountable counterfeiting.

Mechanical Details









Panel Designation

CASE NO.: CS025D

UNIT: mm

DIMENSION: 102(H)*35(D)*45(W)

MATERIAL : PLASTÍC

COLOR: GRAY

Symbol	Description				
N	Neutral Terminal Of AC Input (No Polarity At DC Input)				
L	Line Terminal Of AC Input (No Polarity At DC Input)				
N.C	No connection				
-	DC Negative Output Terminal				
+	DC Positive Output Terminal				
DC ON	Blue LED Indicator				
V adj.	Potentiometer For Output Voltage				

WEB: http://www.switching-powers.com

E-mail: rp21003f@ms7.hinet.net

Tel: 886-2-22997550 Fax: 886-2-22997596



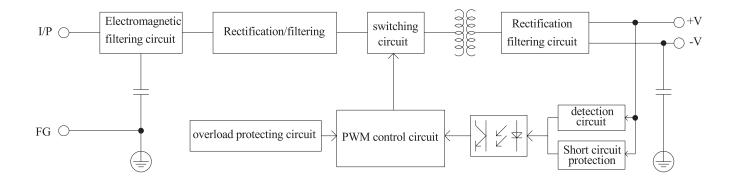


LP1025D SERIES

All the patents are held accountable counterfeiting.

Circuit Block Diagram

Oscillation frequency: 68KHz



WEB: http://www.switching-powers.com E-mail: rp21003f@ms7.hinet.net Tel: 886-2-22997550 Fax: 886-2-22997596

